
### Installation instructions

# Required Tools and parts








1. Remove side panel



Remove 2 screws





# 2 Take away electrical box cover







#### 3. Remove top cover of dehumidifier

Remove 2 screws

Push top cover as the Arrow direction












## 4. Install electric heater



#### Fix the 4 screws of the electric heater







Go through the wire hole




Go through the wire hole






#### 5. Connect to the terminals



#### 6. Recover all the covers





# 7. Install side panel

